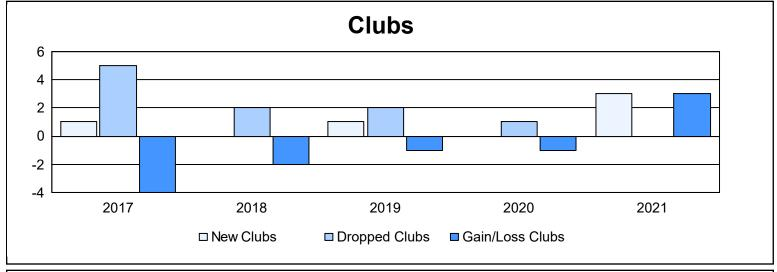
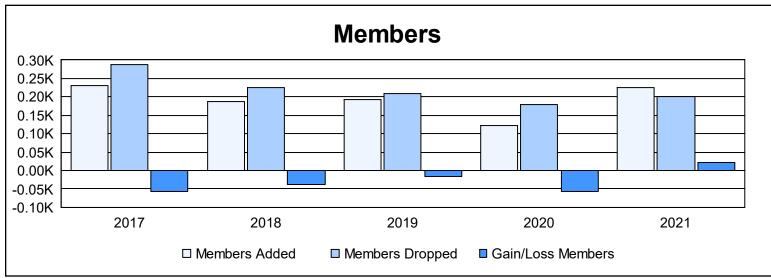
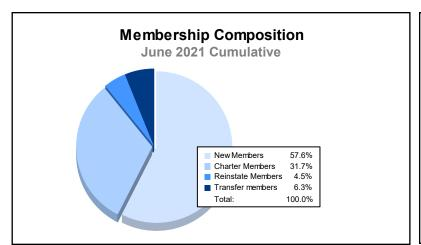
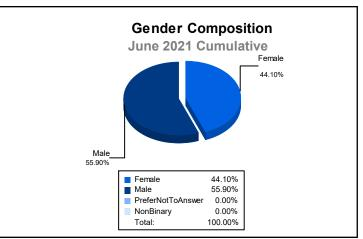
District 201N3 As of June 2021 Cumulative

Year	New Clubs	Dropped Clubs	Gain/ Loss Clubs	New Members	Charter Members	Reinstate Members	Transfer Members	Total Member Added	Total Members Dropped	Gain/ Loss Members
2016-2017	1	5	-4	123	50	11	47	231	288	-57
2017-2018	0	2	-2	152	9	8	18	187	226	-39
2018-2019	1	2	-1	139	24	5	25	193	208	-15
2019-2020	0	1	-1	97	0	6	20	123	180	-57
2020-2021	3	0	3	129	71	10	14	224	201	23
Average	1	2	-1	128	31	8	25	192	221	-29









MBR0065 Page 2 of 2 6/7/2022 2:06:59PM